



Parent Information Meeting

End of KS1 SATs Assessments



Optional KS1 Assessments



Since last year, the government decided that the end of KS1 (Year 2) SATS assessments were made optional for schools.

Many schools chose to use the materials to help inform teacher's end of assessments and we will be doing this at Woodloes too.

The outcomes of the tests will then help teachers to make accurate judgements at the end of the year as the children move into KS2 in September.



What are the tests?



The tests will be:

- SPAG (spelling, punctuation and grammar)
- Reading
- Maths

How will we support the children?

We want the children to complete these tests to the very best of their ability. Therefore they will be conducted in small groups in an informal way so that they feel comfortable and confident. We will not be calling them 'tests' or 'assessments' as we want children to approach them in a confident manner without being anxious.





The Reading test consists of:

Paper 1 – combined reading prompt and answer booklet. It takes around 30 minutes to complete but it is not strictly timed.

Reading

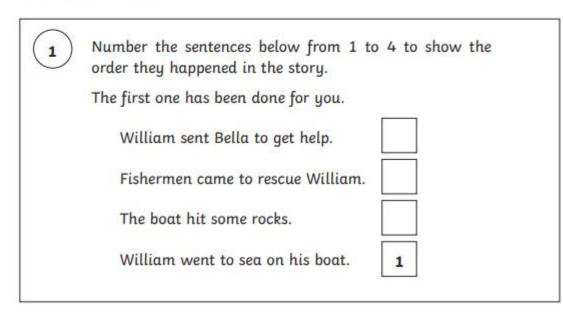
Paper 2 – an answer booklet and a separate reading booklet. If a child is struggling, the teacher will stop the test early.

The texts will cover a range of poetry, fiction and non-fiction.

Multiple choice

1	When Bella was learning to fly, she Tick one.		
	did not give up.	found it easy.	

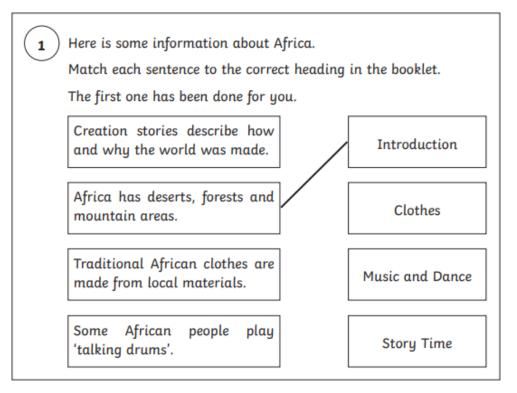
Ranking/Ordering



Open-Ended Questions

1) At the end of the story, Bella was happy. Why?

Matching/Labelling



Short-Answer Questions



What job did Tony Ross want to do before he became a writer and illustrator?

Find and Copy Questions



Look at the paragraph beginning **The greedy man began to climb the vine**...

Find and copy one word that means the same as sparkle.







The SPAG test consists of:

Paper 1 – spelling. Children have sentences with missing words. They are asked to write the missing word.

Paper 2 – testing children's knowledge of grammar, punctuation and vocabulary

(1)

Why do the underlined words start with a **capital letter**?

On <u>Saturday</u> morning, <u>Sarah</u> and her family went on holiday to <u>Scotland</u>.

Circle the **two** nouns in the sentence below.

You have left your pencil on the bench over there.

1 Tick to show whether each sentence is written in the **past tense** or the **present tense**.

Sentence	Past tense	Present tense
Aziz gave out the paint pots.		
Aziz spills water on the table.		
Aziz needed some glue.		

Spelling Paper



- 2. The ______ is dark at night.
- 3. The snail hid inside its ______.
- 4. My friend has a new ______ sister.







Maths consists of two papers:

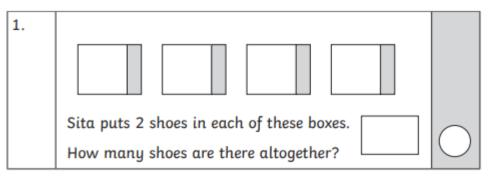
Paper 1 – arithmetic – testing calculation methods for all four operations

Paper 2 – reasoning – testing children's ability to apply calculations to a range of areas of maths

Maths Paper 1: Arithmetic

1.	3 x 3 =	
		\bigcirc
2.	12 ÷ 2 =	
		\bigcirc

Maths Paper 2: Reasoning



2.	Complete the table.			
	words	digits		
	thirty-eight	38		
		40		
	ninety-four		\bigcirc	

3. Sita has 50 raisins. She gives 23 to Ben. She gives 15 to Amy. How many raisins does Sita have left? Show your working.



How can you help?



 Firstly, reassure your child that there is nothing to worry about and they should just try their best. Lots of praise!

- Ensure your child has the best possible attendance at school.
- Support your child with any homework tasks.
- Talk to your child about what they have learned at school
- Make sure your child eats a healthy breakfast to start their day well!

Little and often rather than rarely and for a long time

Enjoy stories together – reading to them as well as them to you

Reading can be anything – magazines, recipes, cereal packets...

Talk about what they have read – who were the characters? How did they feel? What happened first/last?

Helping your child with Maths

Use of Numbots to practice key Maths skills. The app '1 minute maths' is also excellent. Play x tables games – counting in 5s as they walk to the park/in the car

